

Electric - Qmax 50 m³/h - 833 l/min (220 USgpm) - Hmax 53 m (174 ft) Code: 8381064022



Product Data Suction port Threaded - 2" ISO 228 (BSP) Delivery port Threaded - 2" ISO 228 (BSP) Qmax 50 m³/h - 833 I/min (220 USgpm) Hmax 53 m (174 ft) Solids handling 13 mm (0.5 ") Motor power 7,5 kW - 10 HP

Motor type IEC standard Winding for inverters Cast iron frame Motor brand WEG W22 Premium Weight 150 kg

Indicative picture of the product

Close-coupled self-priming centrifugal pump with electric motor

Characteristics

The J series self-priming centrifugal pumps are used in applications where a rapid priming capacity is required from demanding suction heights combined with the ability to transfer and manage polluted fluids, dirty and abrasives with suspended large diameter solids. The system is based on an inspectable pump casing which also acts as a water tank allowing a first quick priming without auxiliary systems, simplifying management of the system and reducing the time for maintenance. Within the physically permitted suction height limits, J pumps are a more comfortable and reliable solution than submersible pumps and vertical submersed impeller pumps.

Benefits

1) Rapid self-priming Without foot valve up to a height of 7.5 m (24.5 ft)

2) High resistance To abrasive liquids which are turbid and sandy

3) Semi-open impeller High thickness casting impact resistant

4) Wear plate Easily replaceable cast iron wear plate, front to the impeller

5) Easy maintenance Removable front cover for direct access to the impeller

Applications

Industry:

clean, dirty, sandy, muddy, neutral, alkaline, acidic liquids; low viscous petroleum products, solvents even if dirty; milk of lime, caustic soda; washing, cooling, recirculation, smoke scrubbing.

Treatment:

pumping polluted corrosive wastewater containing sand, mud or solids in suspension; dosing neutralizing liquids; pumping out settled sludge.

Naval:

loading and unloading; bilge pumping; washing, firefighting, stripping, sanitary duty and circulation.

Agriculture:

surface irrigation; liquid manure oxygenation; transfer and spraying liquid manure or fertilizers; distribution of liquid animal feed; transfer of wine must; washing.

Varisco S.r.I. has certified its Quality, Environment and Safety Management System in accordance with the requirements of the international standard ISO 9001-14001-45001, recognized by the Lloyd Register.

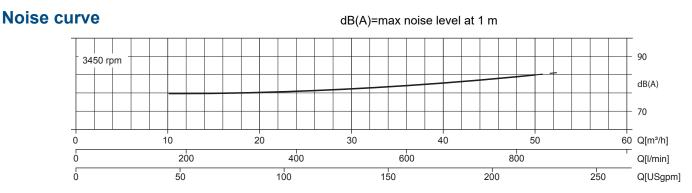
Data sheet: code 8381064022 © Varisco S.r.l. 2021

www.varisco.it

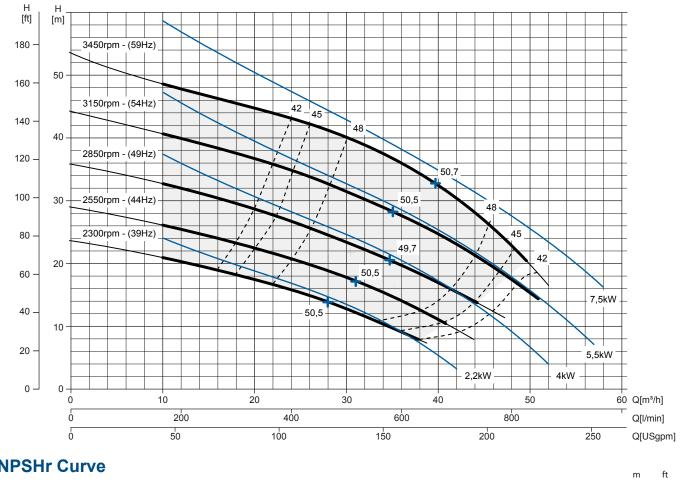


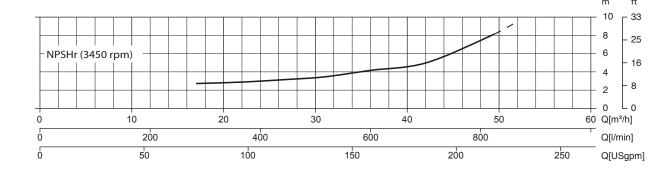
Performance Curves

Test according to UNI EN ISO 9906 standard - level 2B Test liquid: clean water, density 1.000 kg/m³ Spherical solids handling: D.13 mm (0.5 ") Priming time 3.450 rpm: 20s from 1,5 m (5 ft) Installed power: 7,5 kW - 10 HP (3450 rpm)











TECHNICAL DATA

Pump

Pump model	J 2-170 F10
Qmax [3,450 rpm]	50 m³/h - 833 l/min (220 USgpm)
Hmax [3,450 rpm]	53 m (174 ft)
Suction port	Threaded - 2" ISO 228 (BSP)
Delivery port	Threaded - 2" ISO 228 (BSP)
Impeller type	Semi-open, 3 vanes
Solids handling	13 mm (0.5 ")
Casing	cast iron EN 1561 EN-GJL-200
Impeller	stainless steel inox ASTM A351 CF3M
Wear plate	stainless steel ASTM A351 CF3M
Non-return valve	Check-valve, FKM
Shaft	Stainless steel SAF 2205
Mechanical seal	Silicon carbide / Silicon carbide
Elastomers	FKM
Lubrication	Grease

Motor

Mains supply (Three-phase)	380 VD/660 VY ± 5%	400 VD/690 VY ± 10%	415 VD ± 5%	460 VD/800 VY ± 10%	480 VD/830 VY ± 5%	
Frequency (Nominal speed)	50 Hz ± 3% / 2.900 rpm			60 Hz ± 3% / 3.450 rpm		
Absorbed current	14,4/8,27 A	14,1/8,18 A	13,9/8,02 A	12,4/7,14 A	12,2/7,05 A	
Starting Current Is/In	8	8.5	9	9.4	9.4	
Efficiency (100%)	90,1% (IE3)	90,3% (IE3)	90,3% (IE3)	90,2% (IE3)	90,2% (IE3)	
Model	WEG W22 Premium					
Standards	IEC 60034-1					
Construction	cast iron, TEFC					
Mounting arrangement	IM 2001 B35					
No. poles	2					
Rated power	7,5 kW - 10 HP					
Degree of protection	IP55					
Markings	CE, UL, CSA, EAC					
Insulation class/Temperature	F/80°K					
Duty type	Continuous - S1 Variable - suitable for inverter use (30-60 Hz)					
Temperature sensors	PTC, available as option					

Arrangement

•••••••••••••••••••••••••••••••••••••••	
Model	Close-coupled N
Dimensions	380 x 868 x 485 mm (15 x 34 x 19")
Painting	Polyurethan enamel, average thickness of 100 μm
Color	RAL 5010 blue (standard)
Features	Close-coupled with rigid coupling "N"
Height connection	0,3 m (12")

Options

cod. 10042790
cod. 10042826
cod. 10008316
Available by 2021

Weight

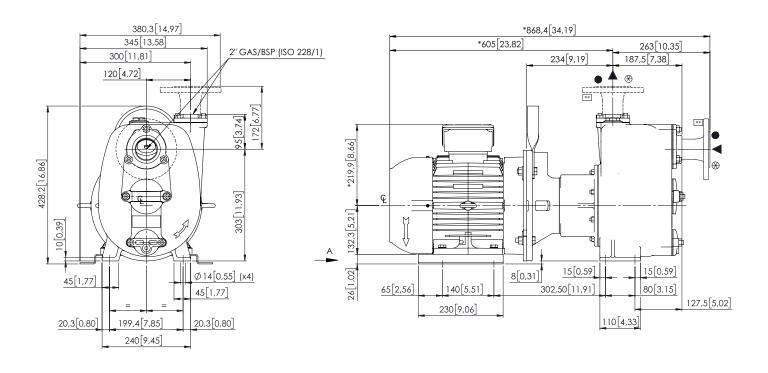
let weight	

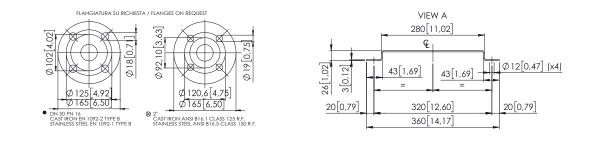
150 kg



DIMENSIONS

mm [in]





PACKAGING DIMENSIONS

Dimensions

JE 2-170 F10 NT22 (L x W x H mm) Gross weight (pump + packing) 720 x 270 x 480 + BOX 160 kg

